



PEOPLE, ENVIRONMENT AND DEVELOPMENT FOR A CHANGING LAND

ROME FCO BEST AIRPORT CERTIFIED AIRPORT EXCELLENCE RIA LINE STATE OF THE STATE

SUSTAINABILITY LINKED BOND ISSUANCE

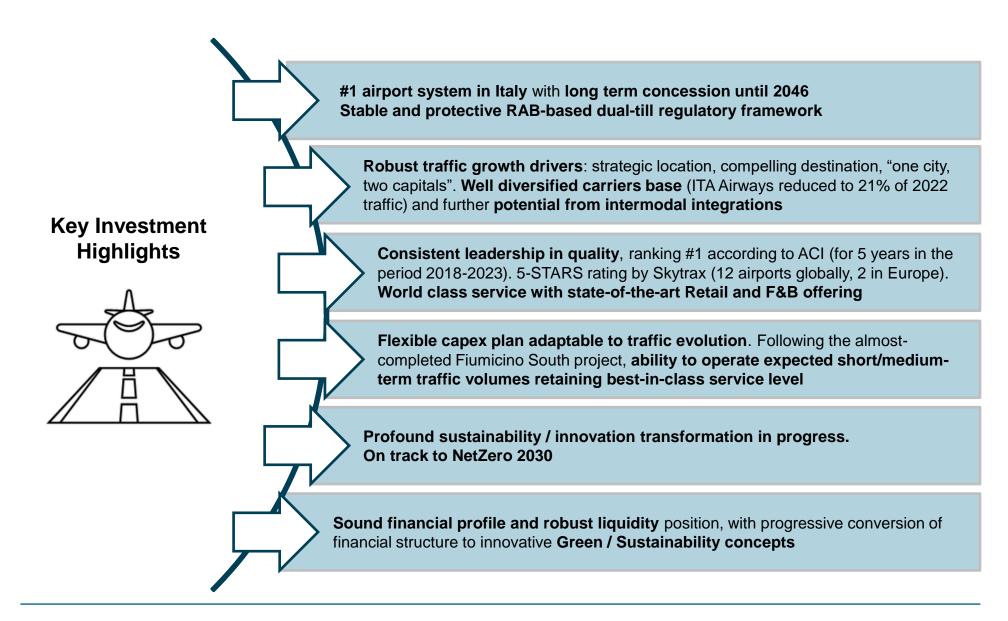
Debt Investor Presentation

July 2023

CONFIDENTIAL



Aeroporti di Roma – The Gateway to Italy



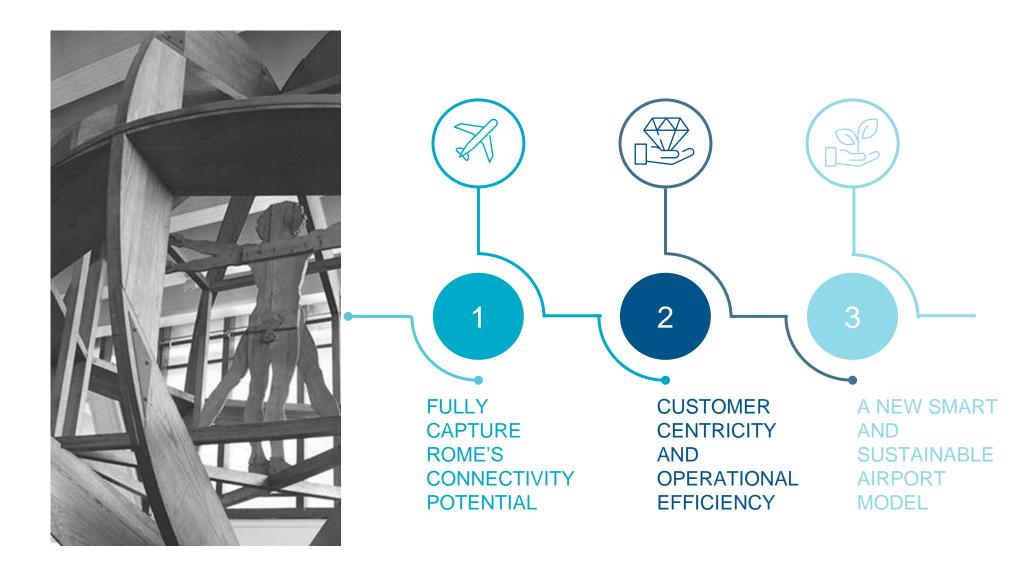
Today's Agenda

Business & Financial Highlights p. 4 A New Smart and Sustainable Airport Model p. 19 **Sustainability-Linked Bond Transaction Overview** p. 28 **Appendix** p. 33

1.
Business &
Financial Highlights



ADR Strategic Roadmap



ADR History of Quality, Innovation and Sustainability Excellence

Application of the new Concession agreement, with the inclusion of a bonus / malus system on the achievement of environmental objectives

LEED (Leadership in Energy and Environmental Design) which defines stringent sustainability requirements to be observed for the construction of new airport infrastructures



ADR adheres to











Our path towards operational excellence & quality: Skytrax's 4-star & most improved airport award; 5-times winners Best Airport in a row, ACI DG's roll of excellence: 6 times ASQ winners in a row (1st European hub)









ADR's challenge: innovation and digital as strategic levers to achieve sustainability; Call4ldeas, our startup incubator "Innovation Hub", Europe's "Digital Transformation" award, PnP and FTE awards





eni















ENEL

HERA • ENI

AWS .

2020-2023

ESA

Eurocontrol Other international

Leonardo apts

Agreement on sustainability, cybersecurity,

intermodality, innovation, space solutions and

2000-2012 2013 2016 2017 2019 FCO is the **EUROPEAN AIRPORTS COMMITTING TO** ADR was among first Airport NET ZERO CARBON EMISSIONS BY 2050 the first operators with AMS to adopt the NetZero2050 resolution **NET ZERO**

FCO obtains the first certifications in the fields of quality, environment, energy, health and safety

ADR is the first Italian company to join the EP100. The Fiumicino airport reached the goal of reducing energy consumed by 50% compared to 2006 in 2019, with the ambitious commitment to increase its energy EP 100 productivity by 150% by 2026

RI A







protection awards

Entry into the Global Compact -Sep/20



Sustainability Award - for Sustainable Tourism Jul/20



Green Financing Framework and inaugural Green Bond €300m issued in Dec-20











Asset Overview

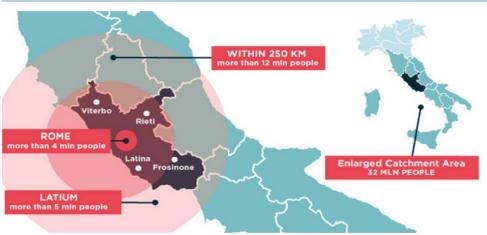
One city, two capitals

- ADR manages the Rome airport system serving both Rome and Vatican City, globally sought-after destinations, pursuant to a concession expiring on 30th June 2046, which consists of:
 - Fiumicino (FCO) international airport, the largest airport and only Hub in Italy, one of the busiest airports in Europe in terms of traffic volume (29.4mpax in 2022; c.100 airlines, and c.200 destination)
 - Ciampino (CIA) airport, dedicated mainly to low-cost carriers, charter flights, express couriers and private jet (3.4mpax in 2022; 2 airlines and general aviation, and c.60 destination)

Efficient and extensive accessibility infrastructure including high-speed trains (Trenitalia's "Frecce") at Fiumicino Airport station since 2022.

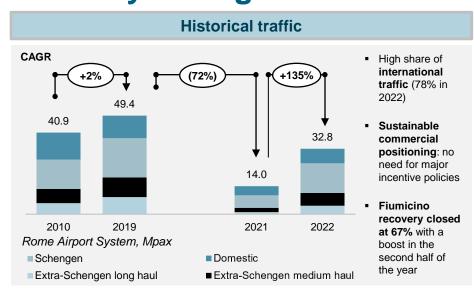
The airport is accessible in just a few hours directly from the center of the main cities of central and northern Italy, such as Florence, Bologna, Padua and Venice – as well as Naples

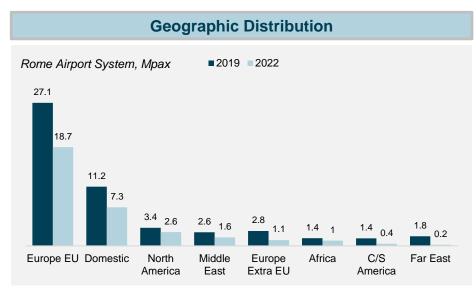
No competition from other airports in the catchment area

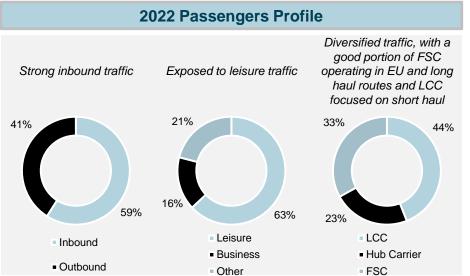


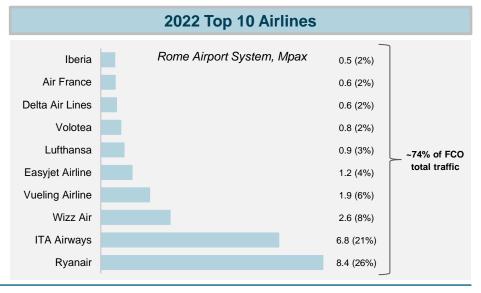
- Rome is the largest Italian city, with 4m inhabitants and a per-capita income higher than the Italian average
 - **12m people live in the "natural"** catchment area within a radius of 250km around Rome served by efficient and extensive road, motorway and rail connections
- Fiumicino is the sole airport in its enlarged catchment area serving non-stop more than 70 countries in five continents, and it is easily accessible from all the main metropolitan areas of central Italy
- For long haul flights, Fiumicino catchment area extends to centralsouthern Italy, the islands and beyond, with a population of c.32m people
- In the absence of overlapping hubs in the territory, the catchment area served by FCO includes southern Italy and the islands

A resilient and diversified traffic profile enabling significant recovery during 2022

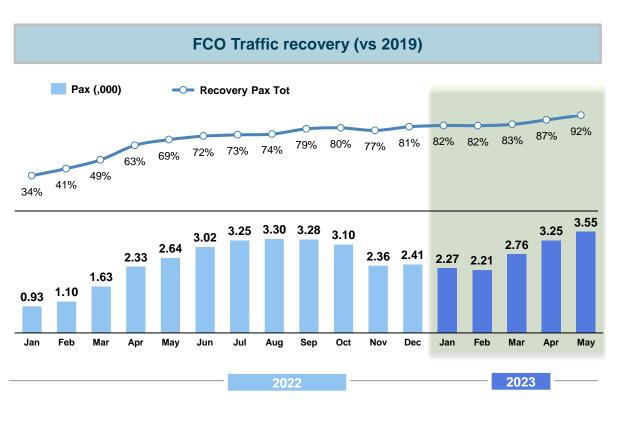






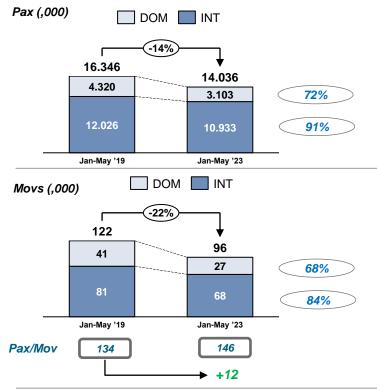


Stronger and sustained traffic recovery in FCO in 2023



- In 2022, after weak performance in January and February (due to the Omicron Variant spike), strong recovery in summer, sustained by the "Other Carriers" on the domestic and EU markets
- In the first 5 month of 2023 the recovery has been higher even than 2022 Summer peak
- Demand expected to be close to pre-pandemic levels during the 2023 peak Summer season
- Record daily departures to North America in Summer '23; up to 11 departure flight day for New York (3rd in Europe)

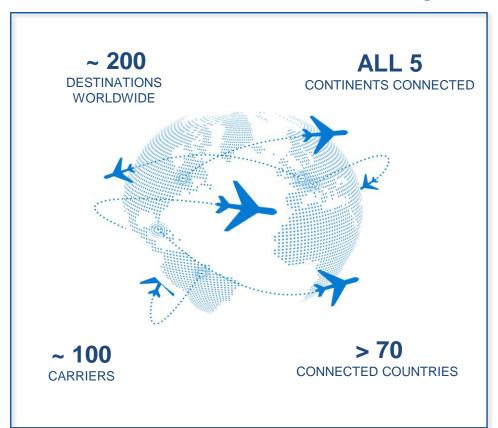
Focus on traffic mix and pax/mov (vs 2019)

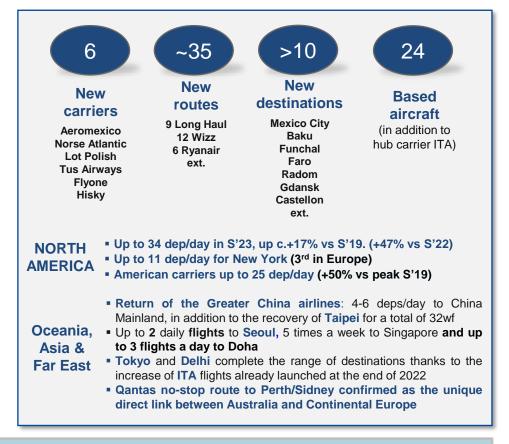


Russia – Ukraine Crisis Minimal Impact

No major impact from Ukraine conflict and related effects. In 2019 Russian and Ukraine traffic accounted for c.3% (≈ 1.3m pax) of total Rome Fiumicino volumes

Network & Carriers Developments: 2023 highlights



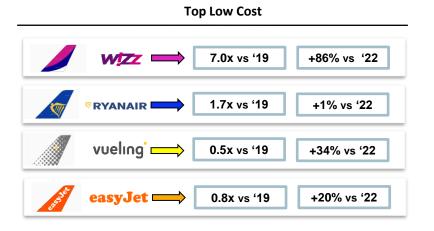



"Lufthansa Group reaches agreement on the acquisition of 41 per cent stake in ITA Airways" (1)

25 May 2023 - "Deutsche Lufthansa AG reached an agreement with the Italian Ministry of Economy and Finance (Ministero dell'Economia e delle Finanze, MEF) to acquire a minority stake in the Italian national carrier ITA Airways (Italia Trasporto Aereo S.p.A.). Lufthansa will obtain a 41 percent stake in ITA for EUR 325m through a capital increase. The capital contribution thus directly benefits the company. As part of the agreement, the MEF has also committed to a capital increase of EUR 250m into ITA. In addition, the MEF and Lufthansa agreed on options to enable a potential acquisition of the remaining shares by Lufthansa at a later date. The purchase price for the remaining shares will be based on the business development of ITA Airways. The contractual finalization of the agreement is expected to be completed shortly. The acquisition of the minority stake is subject to approval by the relevant authorities. [...] "(1)

Top Airlines: current pace of demand growth

Top Short/Medium Haul Carrier | Jan-May 2023 offered seats vs 2019 and 2022





Top Intercontinental Carrier by offered seats







Stable and protective regulatory framework

Key Facts on Economic Regulation and ART's ruling 38/2023

Dual-Till Price Cap

 "Price cap" method ("RAB-based") with respect to the regulated aeronautical activities in a pure "Dual-Till" regime

 The new ART model crystallizes the dual till regime already in place in Italy without reservations

RAB and Capex Plan

- Initial RAB 2022 around €2.3bn
- Capex plan adaptable to expected traffic evolution

WACC

 Clearly identified WACC, with periodic refresh (every 5 years) based on actual market data

WACC real pre-tax 2024-2028 set by ART at 5.83%

- Incremental WACC for strategic capex (+100 bps on eligible new projects)
- Operating cost allowances fully adjusted annually to running inflation

Green-Quality bonus / malus

- Quality and environmental targets to be agreed with ENAC (the Italian Civil Aviation Authority)
- Annual bonus/malus mechanism worth +1%/-2% of the tariff

Traffic Risks Protections

- Cumulated 5-year traffic changes within a +/-% range vs. plan will not impact tariffs
- Any exceeding gap will trigger the application of traffic risk protection rules at the end of the same 5-year period
- Width of bands to be consulted upon with users

Cost-relatedness in regulatory period

Opex allowance

-

Depreciation allowance

Return on RAB



include fair remuneration on invested capital in the regulated perimeter (WACC*RAB)

Allowed revenues

Within a 5-yr reg

period opex and D&A under regulated

perimeter are covered

by allowed revenues

Green-Quality bonus/malus



Allowed revenues



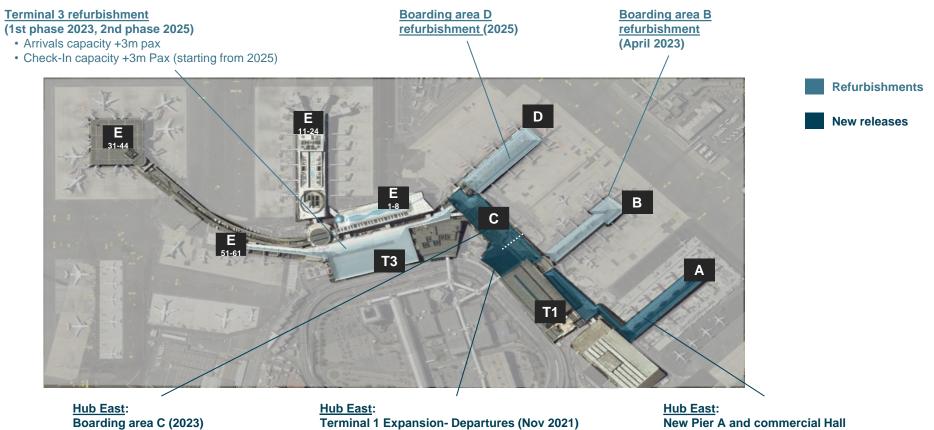
Volumes



AVG REGULATED CHARGE

- In March 2023, ART approved ruling 38/2023 including the updated regulatory framework
- The updated framework operates in broad continuity with the existing one (a RAB-based "dual till" & price-cap method), but with some changes on the model inputs and the introduction of a different efficiency factor
- As for ADR, changes in the tariff mechanism will need to be agreed with ENAC through an amendment of the concession agreement

FCO South completion mostly deployed



- +4500 sqm shopping area
- 7 remote gates

- +5 security checks lines
- +2.600 sqm duty free
- +3.500 sqm F&B (starting from 2022)

Terminal 1 Expansion- Arrivals (April 2023)

• +3 Baggage Claim capacity (+2m pax)

(May 2022)

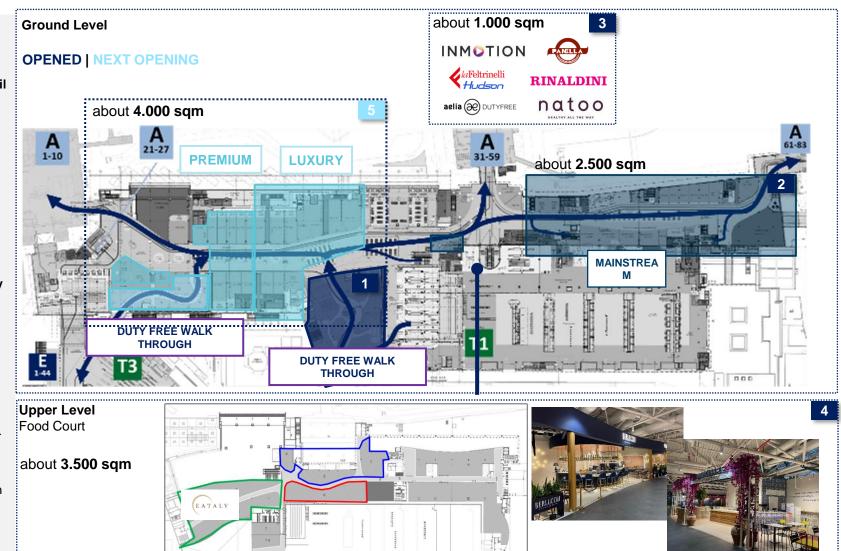
- +23 gates, 13 with LB (+6m pax)
- +1.500 sqm shopping area

Short term development focused on the completion of FCO South project, efficiently focusing on existing infrastructure and with limited new land consumption

State of the Art Retail Offering | T1 and boarding area A...

Commercial-driven building dedicated to Dom/Schengen passengers, maximizing retail visibility in a unique and centralized mall

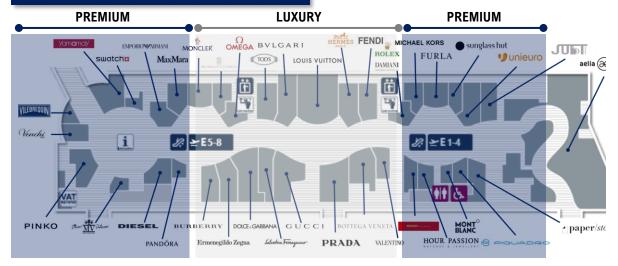
- Largest Lagardere Duty Free shop globally, walkthrough concept, opened in **December 2021**
- 2 New commercial mall and Boarding Area A (phase 1) opened in May 2022 serving Dom-Schengen
- New Pier 31-59 dedicated to ITA AIRWAYS opened in April 2023
- Food Court completion with 16 different corners addressing all passenger segments in June 2023
- Premium/Luxury area expected to be opened in two phases (Q4 '23 and Q2 '24)



... T3 and boarding area E ...

CURRENT RETAIL OFFER POSITIONING

OFFER POSITIONING REVIEW

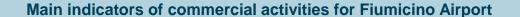


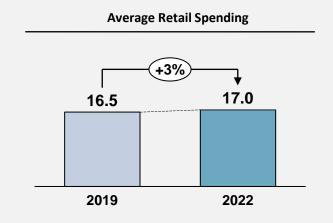
- New non-Schengen area opened at FCO in December 2016 (+45% spend/pax achieved in '19 vs '16)
- Customer journey enhanced by the "Made in Italy" flavour and boosted by the most important Italian and international luxury brands including, Louis Vuitton, Hermes, Gucci, Prada, Bulgari, Rolex, Fendi and many others
- High value category / brand mix
- Further opportunities of growth driven by additional spaces dedicated to Luxury

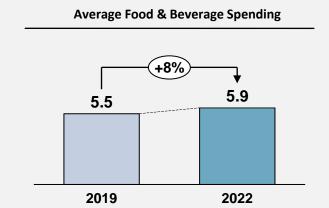
PREMIUM Salvatore Fevragaus SAINT LAURENT Curtier SAINT LAURENT Curtier MaxMara G U C C I GOLDEN GOOSE / * MONCLER



... already resulting in improved non-aviation performance with room for further upside







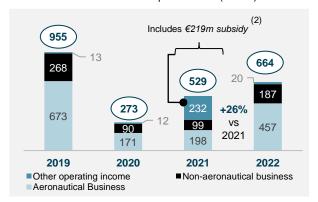
- Average spending per passenger recorded a gradual improvement thanks to the return to normality in 2022 in terms
 of volumes, passenger purchasing behaviour and with respect to the opening of new shops and areas of catering
- Improved average expenditure per passenger driven by the purchasing behavior in the Luxury segment and the new openings, despite slower recovery of traffic from Asia

Significant further value to be extracted in the non-avio business thanks to retail offering expansion and growing leverage on digital propositions, as well as other development projects (e.g., real estate)

2022 Financial Performance reflects improved traffic recovery

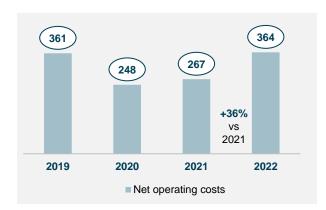
Revenues (€m)(1)

- 2022 ~ 69% of 2019 revenues, substantially in line with traffic recovery levels (67%; 78% if consider point to point)
- Increase in retail turnover/pax vs 2019 (+6.5%)



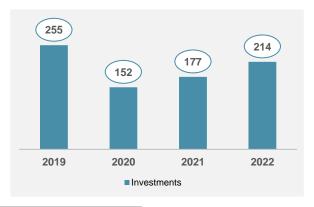
Opex (€m)(3)

- Substantially in line vs 2019 despite lower traffic due to:
 - Increase in sqm due to new infrastructure releases
 - Higher energy prices



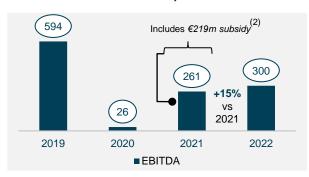
Capex (€m)⁽⁴⁾

- Capex is mainly driven by Fiumicino expansion capex plan continued in 2019-2022
- In 2022 new East Hub € 69.0mln, Terminal 3 restructuring € 38.7m, Pier B restructuring € 14.3m



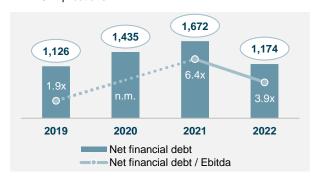
EBITDA (€m)

 Continuation of EBITDA recovery vs 2019 post covid effects in line with the recovery trend in traffic levels



Net Financial Debt (€m)

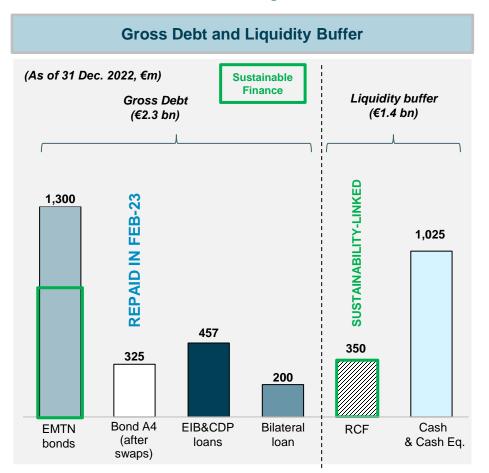
 Net Financial Debt / EBITDA is decreasing after Covid-19 implications

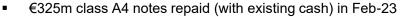


- (1) Additional revenues from construction services not included in the revenues amount: €174.4m (2019), €98.9m (2020), €104.8m (2021),€144.1m (2022)
- (2) €219m subsidy that the Italian Government, through Law 178/2020, assigned to airports to offset COVID-19-related losses in the period March 1 - June 30, 2020

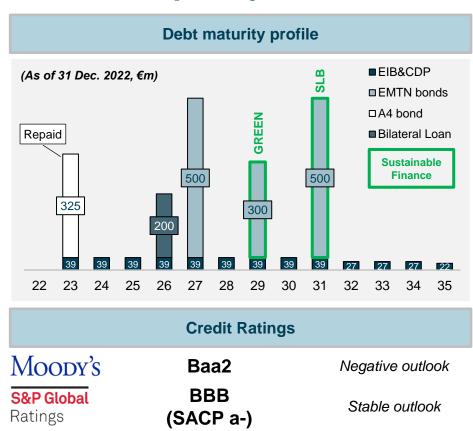
- (3) Calculated as "EBITDA" minus "Revenues" (both as defined in this slide)
- 17 (4) "Investments" under the 2022 Integrated Annual Report of ADR. Including capitalized labour costs (€9.5m in 2019, €6.6m in 2020 and 2021, €8.6 in 2022)

A sustainable Capital Structure and solid liquidity reserve





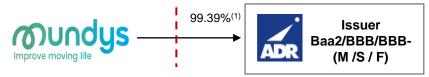
- Diversified sources of funding (50% ESG-labelled) and maturity profile
- Balanced maturity profile (5.8 years average life) with no significant debt maturities until 2026
- Base rate on refinancing requirements fully pre-hedged thanks to €400m forward-starting swaps
- Very low exposure to interest rate: 90% of gross debt is fixed-rate



Credit-wise, ADR is insulated from its Shareholder's group

Stable outlook

BBB-



1): Local bodies: 0.35% and Others: 0.26%

FitchRatings

2.
A New Smart and
Sustainable Airport
Model



ADR's Sustainability Strategy: Mission, Pillars & Governance

MISSION

ADR contributes significantly and consistently over time to **economic and social development of the country and territory** in which it operates, tenaciously committed to **reducing its environmental footprint** and offering its customers the **best travel experience**. In 2019, **392,000 jobs were created in** Italy

- The Plan's objectives were defined according to materiality principles, cross-referencing the global SDGs of the 2030 Agenda with the most relevant issues for the Company's stakeholders and management
- The Plan is consistent with all the Group's strategic, operational and financial planning instruments
- The strategy is based on a Sustainability Plan consisting of a structured set of objectives and programmes (>100), measured by KPIs, organised on three pillars:

SUSTAINABILITY STRATEGY: OUR 3 PILLARS

People

- Passenger centricity: operational excellence and service quality
- Community and stakeholder inclusion strategies
- People care strategy

Environment

- Decarbonisation: reducing energy consumption, renewable energy and alternative fuels
 FOCUS ON FOLLOWING SLIDES
- Circular Economy and waste Reduction initiatives
- Drinking water reduction and extension of industrial water use

Development


- Green infrastructure development
- Sustainable finance
- Innovation ecosystem and partnerships with Italian industry champions

GOVERNANCE

- Ad hoc advisory committee with Board members called «Sustainable Development Committee»
- «Sustainability Steering Committee» for the corporate governance of the Sustainability Plan, chaired by Prof. Marco Frey, President of the Global Compact Italia Foundation (United Nations body) and composed by CEO and Chief/BU managers
- Sustainability team defines and monitors objectives and initiatives by fostering coordination between corporate functions and contributing to the achievement of sustainability goals
- The remuneration policy includes ESG factors and performance

Typical Airport Emission Sources







Scope 1

Emissions from airport controlled sources

- 1 Vehicles / ground support equipment belonging to the airport
- 2 On-site waste management
- 3 On-site waste water management
- 4 On-site power generation
- 5 Firefighting exercises
- 6 Boilers, furnaces
- 7 De-icing substances
- 8 Refrigerant losses

Scope 2

Emissions from purchased electricity

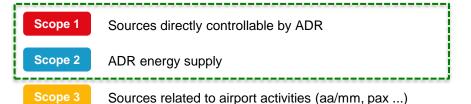
- 9 Off-site electricity generation
- A: Heating
- · B: Cooling
- C: Lightning

Scope 3

Emissions from other sources related to the activities of an airport

- 10 Flights
- 11 Aircraft ground movements
- 12 Auxiliary Power Unit
- 13 3rd party vehicle / ground support equipment
- 14 Passenger travel to the airport
- 15 Staff commute
- 16 Off-site waste management
- 17 Off-site water management
- 18 Staff business travel
- 19 Non-road construction vehicles and equipment
- 20 De-icing substances
- 21 Refrigerant losses

Decarbonisation – Net Zero Carbon by 2030





ADR's parent company Mundys is undergoing a validation of Mundy's Group's decarbonisation targets with SBTi (the "Science-Based Target initiative"). ADR is included into and will contribute to those targets

ZERO CO₂

Scope 2

For Scope 1 and 2 emissions, for which we have direct control, ADR has committed in 2020 to achieve **Net Zero Carbon by 2030**, mainly through the following initiatives:

- ✓ Photovoltaic systems
- ✓ Electrical and thermal storage
- ✓ Purchasing renewable energy
- ✓ Decommissioning of cogeneration plant or biomethane use
- ✓ Fleet electrification or use of biofuels





Scope 1

Scope 2

ADR is also evaluating **additional measures that will allow further reduction** of CO2 scope 1 and 2 emissions by 2030



- Renaturalisation projects for areas surrounding FCO (including ecological corridors)
- > Participation in **REDD+** projects

Scope 1

Scope 2

Scope 3



ADR is committed to maintaining the highest ACA 4+ 'Transition' certification in the coming years



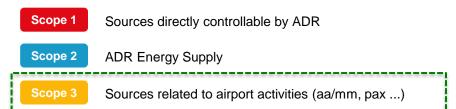


Scope 1 & 2

emissions



Decarbonisation – Initiatives to reduce emissions Scope 3



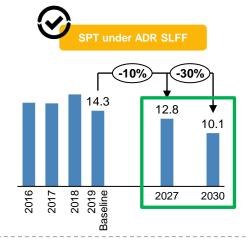
ZERO CO₂

Scope 3
(PASSENGER ACCESSIBILITY)

Although not under direct control, ADR has committed to **reduce Scope 3 emissions intensity** (excluding aircraft emissions) to -30% by 2030 vs 2019



Emission intensity Scope 3 «no aircraft» (kg/pax)



There are additional initiatives lead by ADR to contribute to the decarbonisation of scope 3, incl. Aircraft emissions:

- ✓ make SAF (Sustainable Aviation Fuel) available at the airport to reduce aircraft emissions
- ✓ **promote intermodality** to have better, more accessible and climate-friendly connections with Italian cities, develop integrated train + plane services (e.g. 'FCO connect') and projects to upgrade the FCO railway station
- ✓ develop SESAR projects: optimisation of air routes over European space, aircraft ground movement efficiency and taxi time to reduce fuel consumption
- ✓ lead an alliance called "Pact for the Decarbonisation of Air Transport"



Decarbonisation – Pact for the Decarbonisation of Air Transport

WHAT

The Pact, promoted by Aeroporti di Roma, is an alliance aimed at bringing about a change in the implementation of sustainability goals in the air transport sector. The aim is to support and accelerate the industry's efforts to achieve the ambitious Net Zero goal by 2050





PURPOSE

Initiate a fruitful and ongoing dialogue between key industry players to develop a science-based pathway towards a sustainable decarbonisation process for aviation

HOW

- define together an organic and shared methodology
- assess the positioning of the air transport sector in order to 'rationally' plan what could be a reasonable set of objectives
- assess the advantages and disadvantages of the various actions available with a view to overall sustainability
- reflect on the status of the existing legislation and assess what the various instruments needed to support such a complex transition process in the medium to long term might be

MAIN SIGNATORIES OF "MANIFESTO"































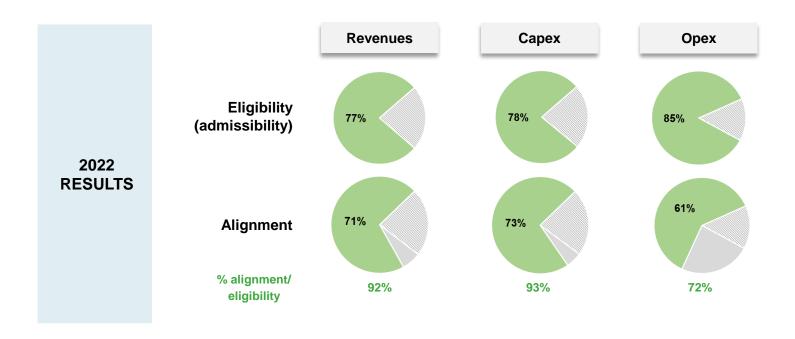


DISCUSSION AT THE EUROPEAN PARLIAMENT (Jan 2023)



ADR's 'EU Taxonomy alignment' reporting

In 2022 Integrated Report, ADR disclosed outstanding EU Taxonomy KPIs alignment and highest KPIs among main EU airports, thanks to strong sustainability performance all across own different activities

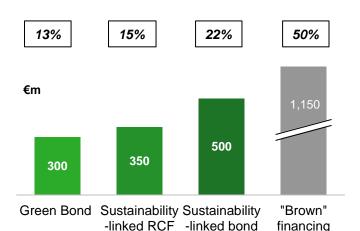


Considering this scenario, **ADR welcomes EU Taxonomy**, not only as a mere exercise of compliance and transparency, but as a further frame of reference to its strategy and sustainable investments

ADR's Capital Structure is Aligned to its Sustainability Strategy

Starting from fall 2020, 100% of new financing raised in sustainable format

50% of capital structure represented by sustainable finance instruments as of 31st March 2023 (0% in 2019)



November 2020

Green bond €300m First step in aligning the funding strategy with ADR's overall mission, goals and sustainability targets

 Ensuring that the proceeds from our investor base and their clients are directed towards projects that will materially contribute to our transition to a low-carbon economy

S&P Global Ratings

 Independent assessment from reputable experts: Green evaluation by S&P and second party opinion by DNV

DNV·GL

Great market response: 12x oversubscribed with >270 investors

May 2021

Sustainabilitylinked bond (SLB) €500m

- First ever public SLB issued by an airport, globally
- Cost of debt is linked to Key Performance Indicators
 which concern the reduction of direct and indirect CO2 emissions
 controlled directly by ADR (Scope 1 and 2) and also those that
 depend on third parties (Scope 3)



- Boosting alignment of financing and sustainability strategy
- Independent assessment from Sustainalytics
- Great market response: 5x oversubscribed with >180 investors

October 2022

Sustainabilitylinked revolving credit facility (RCF) €350m

- Interest rate is linked to decarbonization KPIs in line with the SLB
- A new, remarkable, social KPI has been included: gender equality in middle and senior management within the ADR group
- 8 tier-1 international banks participate to the credit facility

Our new innovation model for a Smart Airport

The new ADR operational model of Innovation aims to define an ecosystem of internal and external cooperation with a pipeline of innovative projects, capable of intercepting national and European Union resources and policy objectives with the aim to support the sustainability and quality of passenger services

OUR INNOVATION MODEL: PEOPLE, IDEAS, STARTUPS

- In 2021, a *hub & spoke* innovation operating model was developed, with a dedicated central team, the "Innovation Cabin Crew", a working group within ADR, and with an "Innovation Committee", with decision making-powers chaired by VPs, BU's Chiefs and CEO
- Developed a new Innovation Plan from more than 200 innovative ideas and business needs, with subsequent evaluation process and prioritization of main areas to focus the attention of the innovation projects



FIRST VENTURE BUILDING INITIATIVE: URBAN-V

• **Urban-V** is vertiport network operator - a joint venture with SAVE Group, Aeroporto di Bologna, Aeroport de la Cote d'Azur - partnering with **Volocopter**, also invested by Mundys



THE FINAL STEP OF THE INNOVATION PROCESS: THE CREATION OF A CORPORATE VENTURE CAPITAL

- ADR Ventures, ADR's Corporate Venture Capital company, was born on February 2023 for creating new high-tech entrepreneurial ventures by dialoguing with the external innovation ecosystem and leveraging the research and development assets of ADR. ADR Ventures brings together the research and in-house expertise of our Innovation Cabin Crew with the entrepreneurship of the most innovative startups
 - Goal
- Invest in Italian and international seed, pre-seed, early stage startups in the aviation, travel & sustainability fields, functional to sustainable development, continuous improvement of operational performance and the quality of services offered by ADR to passengers and carriers
- Target
- Early stage startups also need an industrial partner to help them finalize/validate the developed solution
- ADR Ventures would benefit from ADR's Open Innovation model which allows startups to be tested in the field before investing, reducing the development and implementation times of products/services once invested
- Deal
- ADR Ventures has just signed its first deal (to be announced in the next weeks)



3.
SustainabilityLinked Bond
Transaction
Overview



Envisaged New Issue Key Terms

Issuer	Aeroporti di Roma SpA			
Issuer Ratings	Baa2 (negative) / BBB (stable) / BBB- (stable) (Moody's/S&P/Fitch)			
Expected Issue Ratings	Baa2 / BBB / BBB-			
Status	Senior Unsecured Notes, Reg S, Bearer, New Global Note (TEFRA D rules apply, no communications with or into the US. No Sales into Canada)			
Currency	EUR			
Size	€400m WNG			
Tenor	10yr			
Step-Up Event	 A Step-Up Event occurs if the Issuer fails to achieve one or more of the following targets (in accordance with Condition 5.(k) of the EMTN Programme): SPT 1: To decrease absolute Scope 1 and 2 emissions by 100% in 2030 from a base year of 2019 SPT 2: To maintain an ACA Level 4+ up to 2030 SPT 3: To reduce per passenger Scope 3 (excluding aircrafts sources) emissions by 30% in 2030 from a base year of 2019 			
Step-Up Margin	The Step-Up margin is (in accordance with Condition 5.(k) of the EMTN Programme): +20bps per annum in case any 1 of the 3 SPTs is not met +30bps per annum in case any 2 of the 3 SPTs are not met +40bps per annum in case none of the 3 SPTs are met			
Max Cumulated Step Up	120bps (ie for the three interest periods affected by a Step Up, if applicable, being the interest periods ending on the interest payment dates falling on [●] July 2031, [●] July 2032 and [●] July 2033)			
Call options	In accordance with Conditions 7.(e) and 7.(f) of the EMTN Programme): 3-month par call Clean-up call @80%			
Put option	Relevant Event Redemption if: a Concession Event occurs, and (a) Concession represents more than 40% of Consolidated Revenues, and (b) the Concession Events results in a rating downgrade or withdrawal, as more fully described in Condition 7(d) of the EMTN Programme 			
Documentation	EMTN Programme dated 12 May 2023 / English Law / Euronext Dublin Listing			
Denominations	€100k+1k			
Use of Proceeds	General Corporate Purposes including concurrent tender offer			
Sustainability Structuring Coordinators	BofA, Crédit Agricole CIB			
Joint Bookrunners	Banca Akros, Barclays, BNPP, BofA, Crédit Agricole CIB, IMI-Intesa Sanpaolo, Mediobanca, Natixis, Santander, Société Générale, UniCredit			

Sustainability-Linked Framework: The KPIs and SPTs

KPIs

Confirmed

KPI #1 CO₂ Emission

Scope 1&2 FCO

CO₂ Tons

Confirmed

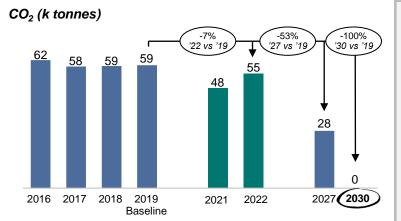
Maintaining ACA Level 4+ Accreditation



KPI #3
CO₂ Emission
Scope 3 FCO
"no aircraft
sources"

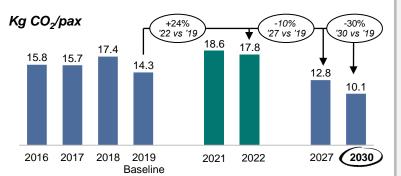
CO2 Kg per pax

SPTs





The accreditation shall be maintained through the life of the notes in every review period



2022 Performance

In 2022, operations at Fiumicino Airport almost returned to normal, as the number of passengers roughly tripled compared to the previous year. In addition, in May 2022, the new departure area A and the new Front Building of Terminal 1 of the airport were inaugurated, leading to a significant increase in the total airconditioned surface area

ACA 4+ (Transition)
certification maintained in
2022

2022 Scope 3 airport accessibility CO2 emissions per passenger still affected by the post-pandemics increase in the use of car (from c.46% in 2019 to c.60% in 2022) and taxi (from 10% to c. 14%) to access the airport

Action Plan

- Renewable Energies: multi MW photovoltaic power plants and procurement of certified green electricity
- ii. Phase out of the existing methane powered CHP and use of bio methane for boilers from 2029
- iii. Installation (on top of the existing thermic storage of 20 MW and 60 MWh) of a Multi MW electric storage
- iv. Green Buildings with certification: the LEED "Gold", BREEAM "Very Good", EPBD "A"
- Electric vehicles fleet: substitution of the entire fleet and investment in a network of electric charging stations
- vi. Energy efficiency technologies
- Availability of Sustainable Aviation Fuels by 2024 in line with the ALIGHT EU-funded project
- ii. Installation into the airport of c.**500 charging** points for electric vehicles by 2025
- iii. Improvement of rail accessibility
- iv. Improvement of buses accessibility and link the airport to the regional cycle lines network
- v. Initiatives within SESAR program
- vi. Actions to **raise awareness on airport's tenants** for the procurement of green certified energy and the use of electric vehicles
- vii. Raising awareness **initiatives** and **working group with handlers** for the usage of hybrid/electric vehicles and incentive policies
- viii. Construction of a cycle lane for employees;
- ix. Initiatives to facilitate electric car sharing; and
- x. Development of Urban Air Mobility service

Second-Party Opinion Provided by Sustainalytics



Selection of Key Performance Indicators (KPIs)

Sustainalytics considers KPI 1 to be adequate, and KPI 2 and KPI 3 to be strong based on their relevance, materiality, scope of applicability and adequacy to external benchmarking

Reporting

Aeroporti di Roma commits to report annually on its KPI progress in its Sustainability Report. ADR also commits to disclose relevant information that may enable investors to monitor the progress towards the selected SPTs

Calibration of Sustainability Performance Targets (SPTs)

Sustainalytics considers SPT 1 to be highly ambitious, and SPT 2 and SPT 3 to be ambitious based on comparison with Aeroporti di Roma's historical performance, targets set by peers and external science-based decarbonisation pathways

Verification

Aeroporti Di Roma commits to have external limited assurance conducted against each SPT for all KPIs performance at least once a year which is aligned with market expectations

KPI 1	Baseline 2019	SPT 1	Strength of the KPI	Ambitiousness of SPT
Scope 1 and 2 CO2 emissions (tonnes)	59,173 tonnes CO ₂	Reduce absolute scope 1 and 2 emissions by 53% by 2027 and by 100% by 2030	Adequate	Highly Impro
KPI 2	Baseline 2021	SPT 2	Strength of the KPI	Ambitiousness of SPT
Airport Carbon Accreditation Level 4+	First accredited airport in Europe	Maintain the ACA Level 4+ when the certification is reviewed in 2027 and 2030	Strong	Ambitious
KPI 3	Baseline 2019	SPT 3	Strength of the KPI	Ambitiousness of SPT
Scope 3 CO2 emissions per passenger (excluding aircraft sources - kgCO2/passenger)	14.3 kgCO ₂ per passenger		nproved Strong om 2021	Ambitious Impro

Disclaimer

IMPORTANT: The following applies to this document, the oral presentation of the information in this document by Aeroporti di Roma S.p.A. (the "Company") or any person on behalf of the Company, and any question-and-answer session that follows the oral presentation or any conference call (collectively, the "Information"). In accessing the Information, you agree to be bound by the following terms and conditions.

The Information is confidential and may not be reproduced, redistributed, published or passed on to any other person, directly or indirectly, in whole or in part, for any purpose. If this document has been received in error it must be returned immediately to the Company. The Information is not directed to, or intended for distribution to or use by, any person or entity that is a citizen or resident of, or located in, any locality, state, country or other jurisdiction where such distribution or use would be contrary to law or regulation or which would require any registration or licensing within such jurisdiction. The Information is not for publication, release or distribution in the United States, the United Kingdom, Australia, Canada or Japan and in other countries were restrictions applies.

This document and its contents may not be viewed by persons within the United States or "U.S. Persons" (as defined in Regulation S under the Securities Act of 1933, as amended (the "Securities Act")). The offer and sale of the securities referred to herein (the "Securities") has not been registered under the Securities Act and the Securities may not be offered or sold in the United States or to U.S. persons unless so registered, or an exemption from the registeration requirements of the Securities Act is available. The Company does not intend to register any portion of the offering of the Securities in the United States or to conduct a public offering of the Securities in the United States. By accessing the Information, you represent that you are a non-U.S. person that is outside the United States.

The Information is directed solely at: (i) persons outside the United Kingdom, (ii) persons with professional experience in matters relating to investments falling within Article 19(5) of the Financial Services and Markets Act 2000 (Financial Promotion) Order 2005 as amended (the "Order"), (iii) high net worth entities, and other persons to whom it may lawfully be communicated, falling within Article 49(2)(a) to (d) of the Order and (iv) persons to whom an invitation or inducement to engage in investment activity (within the meaning of section 21 of the Financial Services and Markets Act 2000) in connection with the issue or sale of any securities of the Company or any member of its group may otherwise lawfully be communicated or caused to be communicated (all such persons in (i)-(iv) above being "Relevant Persons"). Any investment activity to which the Information relates will only be available to and will only be engaged with Relevant Persons who is not a Relevant Person should not act or rely on the Information, you represent that you are a Relevant Person.

The offering of the Securities has not been registered pursuant to Italian securities legislation and, accordingly, no Security may be offered, sold or delivered, nor may the Information be distributed in the Republic of Italy, except, in accordance with all Italian securities, tax and exchange control and other applicable laws and regulations. The Information cannot be directed to, or distributed in, the Republic of Italy, except: (i) to qualified investors (investitori qualificati), as defined in Article 2(e) of the Regulation (EU) 1129/2017, Article 34-ter, 1st paragraph, letter b), of CONSOB Regulation No. 11971 of 14 May 1999 (the "Issuers' Regulation") implementing Article 100 of Legislative Decree No. 58 of 24 February 1998 (also known as the Testo Unico della Finanza or "TUF"); or (ii) in circumstances where an exemption from the rules governing public offers of securities applies, pursuant to Article 1 of the Prospectus Regulation and/or 100 of the TUF or the Issuers' Regulation and/or any other applicable law or regulation.

The Information does not constitute or form part of, and should not be construed as an offer or the solicitation of an offer to subscribe for or purchase the Securities, and nothing contained therein shall form the basis of or be relied on in connection with any contract or commitment whatsoever, nor does it constitute a recommendation regarding the Securities. Any decision to purchase the Securities should be made solely on the basis of the information to be contained in the offering memorandum (or equivalent disclosure document) produced in connection with the offering of the Securities. Prospective investors are required to make their own independent investigations and appraisals of the business and financial condition of the Company and the nature of the Securities before taking any investment decision with respect to the Securities based upon advice from such financial, legal and tax advisers as they have deemed necessary.

The Information has been prepared by the Company. Any manager (the "Managers") acting in connection with the offering of the Securities are acting exclusively for the Company and no one else, and will not be responsible for providing advice in connection with the Information to any other party. Subject to applicable law, none of the Managers accepts any responsibility whatsoever and makes no representation or warranty, express or implied, for the contents of the Information, including its accuracy, completeness or verification or for any other statement made or purported to be made in connection with the Company and nothing in this document or at this presentation shall be relied upon as a promise or representation in this respect, whether as to the past or the future. The Managers accordingly disclaim all and any liability whatsoever, whether arising in tort, contract or otherwise (save as referred above) which any of them might otherwise have in respect of the Information or any such statement.

The Information contains forward-looking statements. All statements other than statements of historical fact included in the Information are forward-looking statements. Forward-looking statements give the Company's current expectations and projections relating to its financial condition, results of operations, plans, objectives, future performance and business. These statements may include, without limitation, any statements preceded by, followed by or including words such as "target," "believe," "expect," "aim," "intend," "may," "anticipate," "estimate," "plan," "project," "will," "can have," "likely," "should," "could" and other words and terms of similar meaning or the negative thereof. Such forward-looking statements involve known and unknown risks, uncertainties and other important factors beyond the Company's control that could cause the Company's actual results, performance or achievements expressed or implied by such forward-looking statements. Such forward-looking statements are based on numerous assumptions regarding the Company's present and future business strategies and the environment in which it will operate in the future.

Given the Issuer's intention to pursue certain sustainable targets, provided, inter alia, in the Sustainability-Linked Financing Framework of the Company, prospective investors should determine for themselves the relevance of the information contained therein for the purpose of any investment in such Notes together with any other investigation such investor deems necessary, also considering that one or more of the selected targets in the Sustainability-Linked Financing Framework might not be achieved. Factors including (but not limited to) changes in law and/or in the Companies' business model, political and economic conditions, changes in government policy, changes in laws, rules or regulations, the lack of available projects and/or failure to complete or implement projects and other challenges, could limit the ability to achieve some or all of these targets.

The Issuer's Sustainability-Linked Financing Framework and the related Second Party Opinion are available on the Issuer's website within the sustainable finance section: https://www.adr.it/web/aeroporti-di-roma-en/sustainable-financing.

For the avoidance of doubt, any such Sustainability-Linked Financing Framework, the related Second Party Opinion and any other document related thereto is not, nor shall it be deemed to be, incorporated in and/or form part of the base prospectus of the EMTN programme of the Company.

Certain figures included in the Information have been subject to rounding adjustments; accordingly, figures shown for the same category presented in different tables may vary slightly and figures shown as totals in certain tables may not be an arithmetic aggregation of the figures which precede them.

Prospective investors should make reference to the selling restrictions stated in the section "Subscription and Sale and Transfer and Selling Restrictions" of the base prospectus, which also apply to this presentation.

No representation, warranty or undertaking, express or implied, is made as to, and no reliance should be placed on, the fairness, accuracy, completeness or correctness of the Information or the opinions contained therein. The Information has not been independently verified and will not be updated. The Information, including but not limited to forward-looking statements, applies only as of the date of this document and is not intended to give any assurances as to future results. The Company expressly disclaims any obligation or undertaking to disseminate any updates or revisions to the Information, including any financial data or forward-looking statements, and will not publicly release any revisions it may make to the Information that may result from any change in the Company's expectations, any change in events, conditions or circumstances on which these forward-looking statements are based, or other events or circumstances arising after the date of this document. Market data used in the Information not attributed to a specific source are estimates of the Company and have not been independently verified.

6. Appendix



ADR awards



5 STARS AIRPORT - Agency that delivers the award: SKYTRAX - Year of reference: 2022

Skytrax is a UK-based international air transport research organisation that provides performance ranking and benchmarking in the airline and airport industry. Through the Airport Audit & Star Ranking, independent Skytrax auditors conduct an on-site audit considering more than 800 different key performance indicators, i.e., tangible elements that guarantee excellent customer service. Following its audit at Fiumicino at the end of 2022, Skytrax awarded Fiumicino's Leonardo Da Vinci International Airport the prestigious 5 stars, the maximum points, making it the second airport in the European Union to display such a certificate of excellence, crowning the company's commitment to guaranteeing its passengers the best possible experience.



BEST AIRPORT AWARD (airports with over 25 million passengers per year) - Institution that presented the award: ACI EUROPE (AIRPORTS COUNCIL INTERNATIONAL EUROPE - Years of reference: 2018, 2019, 2020, 2022, 2023

The Best Airport Award is delivered by ACI Europe (Airports Council International Europe) to airports that have achieved excellence across a whole range of disciplines including retail, security, operations, facilities, community relations, environmental awareness and customer service. In years 2018 and 2019, after an accurate examination, judges have awarded to Rome-Fiumicino airport the prestigious award of Best Airport in Europe.

In 2020, Airports Council International Europe awarded Fiumicino Airport as the best airport in Europe, awarding it the "Best Airport Award" and it is the first time in the history of ACI acknowledgements that the award has been allocated for three years in a row to the same airport. In 2022, the award was allocated in the category of hubs with over 40 million passengers. For the 2023, **it is the 5th time in the last 6 years** that ADR has been ranked first among European airports, following the evaluation of a jury of experts from the European travel industry.



BEST AIRPORT IN EUROPE (airports with over 40 million passengers per year) - Institution that presented the award: ACI (AIRPORTS COUNCIL INTERNATIONAL) - Years of reference: 2017, 2018, 2019, 2020, 2021, 2022

The Airport Service Quality is an international survey on customer satisfaction, conducted by ACI (Airports Council International) through a standardised questionnaire distributed to passengers at the gate before boarding. The survey is carried out in more than 350 airports worldwide. Passengers have the opportunity to assess the services at the airport and express their overall satisfaction with customer experience by giving a score from 1 (poor) to 5 (excellent).

The votes cast by passengers enabled Rome Fiumicino airport to earn its first place in the ranking amongst European airports with more than 40 million passengers per year for six consecutive times (from 2017 to 2022). Even during the Covid-19 pandemic, which was such a difficult and demanding time for the air transport sector, travelers at "Leonardo da Vinci" appreciated the efforts of Aeroporti di Roma in guaranteeing a quality service.



ACI EUROPE DIGITAL TRANSFORMATION AWARD - Institution that presented the award: ACI EUROPE - Year of reference: 2021



ADR won for the first time in 2021 the "ACI Europe Digital Transformation Award", a competition open to all European airports regardless of size, which required details of the implementation of one or more solutions that correspond to the SESAR vision of the "Single European Sky" to be presented, highlighting technologies in the following areas: (i) Automation and autonomy, (ii) Air/ground integration, (iii) Virtualisation, (iv) Connectivity, (v) Data sharing. The jury awarded the prize to ADR for the focus on innovation and digital solutions that it has brought to the forefront, with particular appreciation for the airport's investment in the brand new Airport Operation Center, and for the implementation of the new innovation model focused on Open Innovation.



COVID-19 AIRPORT EXCELLENCE AWARD - Institution that presented the award: SKYTRAX - Year of reference: 2021

The award, granted in 2021, recognises airports that were nominated by passengers for providing the highest health, hygiene and safety protocols during the pandemic. Passengers rated the airport's standards against COVID-19 in all key categories, including: signage and social distancing, correct use of face masks, visibility and availability of hand sanitiser, hygiene procedures at security checkpoints, cleanliness in the terminal and in the toilets.

Current Ratings and Agencies Comments

AGENCY

Moody's

S&P Global Ratings

FitchRatings

RATING / OUTLOOK

Baa2 Negative Outlook

BBB (SACP a-) Stable outlook

BBB- Stable outlook

LAST UPDATE

25-Oct-2022

25-Jul-2022

1-Dec-2022

SELECTED COMMENTS

- The credit profile of Aeroporti di Roma S.p.A. [...] is supported by (1) the **strong** fundamentals of its airports, representing the largest airport group in Italy; (2) the strength of its service area and favourable competitive position, given Rome's position as one of Europe's major capital cities; (3) the high proportion of origin and destination passengers. characterised by a significant component of European travellers and leisure traffic; (4) a relatively diversified carrier base, although with exposure to the relatively new national flagship carrier, ITA Airways S.p.A.; and (5) the company's moderate financial leverage and strong liquidity profile.
- The negative outlook reflects that ADR's rating is constrained by [...] the Government of Italy (Baa3 negative), given the company's exposure to local macroeconomic conditions and regulatory environment. However, ADR's rating is positioned one notch above that of the sovereign, reflecting the company's strategic position as the largest airport group in the country, a large component of international traffic [...] and limited reliance on domestic funding sources.

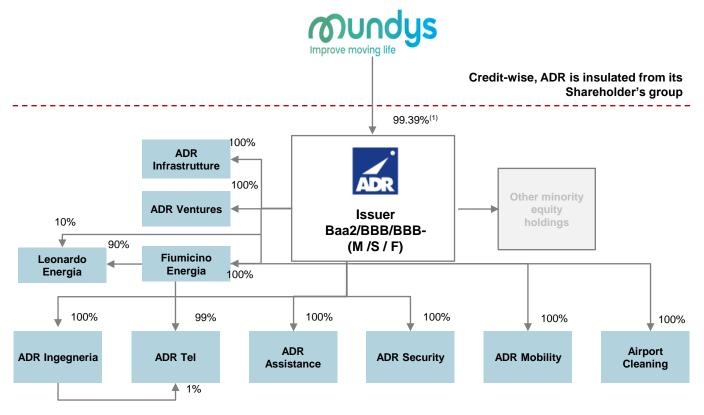
- Our stand-alone credit profile (SACP) assessment is unchanged at 'a-'. [...] The SACP assessment of 'a-' reflects AdR's supportive regulatory framework and the airport's attractiveness, particularly for origin and destination leisure traffic.
- We continue to rate AdR two notches above Atlantia*. [...] The two-notch insulation reflects our opinion that, despite AdR being almost fully owned, the regulatory oversight exercised by the grantor, and certain covenants in the concession agreement and loan financing, protect the company from potential negative intervention by its shareholder.
- The 'BBB-' rating on AdR considers its strong linkages with Atlantia and the latter's consolidated credit profile of 'BB+' given the porous ring-fencing features of AdR concession agreement and open access and control. Atlantia has substantially full ownership and operational control of AdR and governs its financial and dividends policy.
- Nonetheless, the 'BBB-' rating on AdR considers also the limited insulation from Atlantia, resulting in the IDR being one notch above Atlantia's 'BB+' consolidated rating.

Source: Rating agencies reports

* Now Mundys

ADR Group Structure

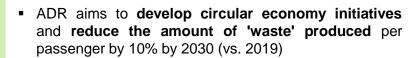
Effective and insulated Group structure

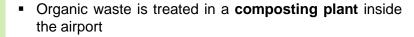


1): Local bodies: 0.35% and Others: 0.26%

Circular economy and biodiversity

CIRCULAR ECONOMY and EFFICIENT USE of RESOURCES (waste, water...)

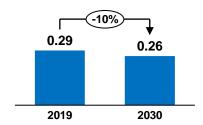




 Our circular economy includes the sustainable management of water resource, as well as construction material and excavated earth and rocks recovery









> 99.9% of waste sent for recovery 2022, 4x vs 2012



60% of the water consumed is industrial water:



 - 29% drinking water consumed per passenger from 2012 to 2019



6 CLEAR WATER AND SANITATIO



- Ensuring the protection and development of ecosystems adjacent to the airport by ensuring, in an integrated manner, the enhancement of biodiversity with the generation of positive socio-economic effects and a contribution to the absorption of CO2 emissions
- Protection of ecosystems adjacent to FCO airport included as an enabling factor in the airport development plan



- ADR is developing an index to measure the level of 'naturalness' (landscape conservation) of the areas surrounding the airport
- Environmental monitoring system to assess the conservation of flora and fauna
- Renaturalisation projects for areas surrounding FCO (including ecological corridors)



Sustainability Plan: People

People are at the heart of the sustainability strategy

PEOPLE

- People Care Strategy: maximising employee satisfaction through engagement initiatives and promoting wellbeing projects
- Health & Safety: reduce injuries frequency rate by 10% by 2023 vs 2019
- Diversity/Equal opportunities: 30% women in management positions by 2024
- Human rights: policy and monitoring model adopted
- Short- and medium-term sustainability-linked remuneration plans for middle and senior management
- Passenger centricity: guaranteeing high levels of passenger service (ACI 'overall satisfaction' in line or improved on last 3 years' performance)
- Attention to communities and territory as well culture promotion
 - ✓ Actions with a positive impact on local communities
 - ✓ Enhancement of the local historical and cultural context through partnerships and initiatives
 - ✓ Events to involve territory and communicate and raise awareness on environmental issues
 - ✓ Actions and promotion of initiatives with social and cultural aims













Sustainability Plan: Development

Green infrastructure

GREEN INFRASTRUCTURE

 Developing new infrastructure without consuming additional land and adopting the highest standards of sustainability



LEED gold

- Ciampino General Aviation Terminal
- FCO Boarding Area A
- Hubtown real estate (LEED-ready certified design)
- Nursery school



BREEAM in use 'Excellent' achieved in 2022 for

- FCO Boarding Area E
- FCO Forward Terminal 3





 Build and renovate more than 60% of the terminal infrastructure by adopting the highest international sustainability standards (LEED and BREEAM) by 2030



